

Brian McBride, Wood Environment & Infrastructure Solutions Inc.

February 20, 2019

Agenda

v Definitions

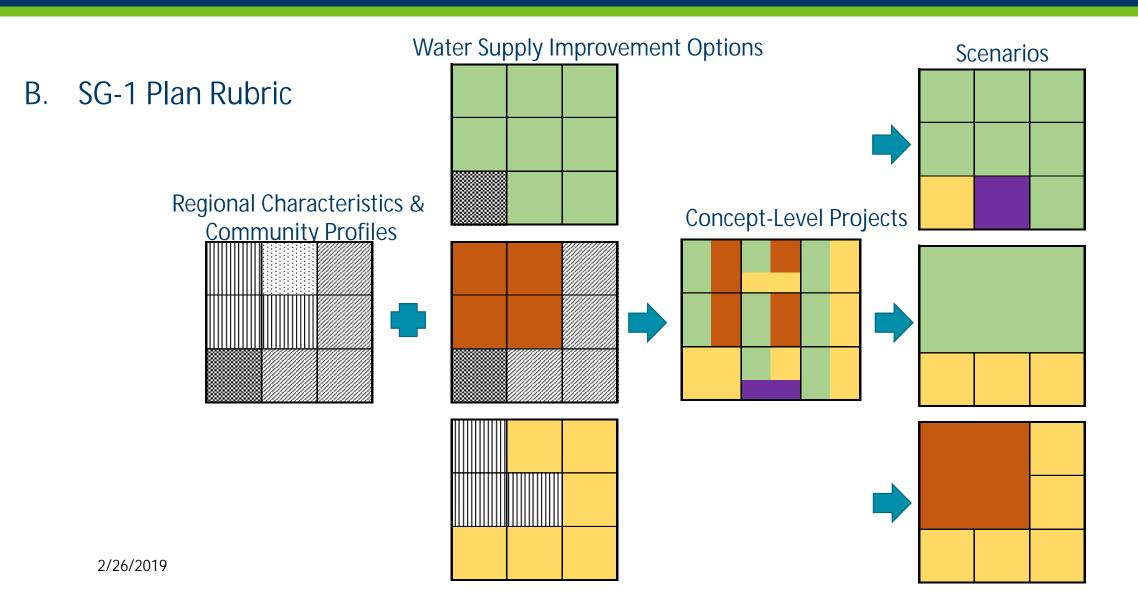
- A. SG-1 Plan Rubric
- B. Options, alternatives, scenarios

Centralized/Decentralized Treatment Approaches

- A. Point of Use / Point of Entry
- B. Single Private Well-head System
- C. Clustered Private Well-head System
- D. Shared Groundwater Treatment
- E. Centralized Groundwater Treatment
- F. Regional Groundwater Treatment
- G. Regional Surface Water Supply

2/26/2019

▼ Definitions





B. Definitions – for the purposes of this project

- Technical Options different technologies for treating the water
- Water Supply Improvement Options different means of improving affected area water supply in general
- Treatment Approach Alternatives different means to provide unaffected or treated water to a particular water consumer or area (centralized or decentralized)
- Water Supply Improvement Alternative Scenarios matrix of water supply improvement options for all LGUs

2/26/2019

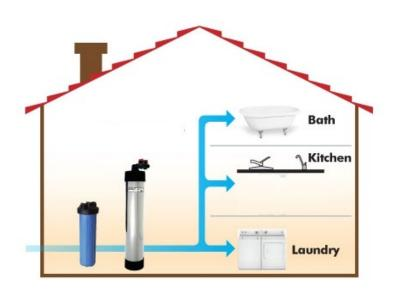
q Point of Use

- Treatment unit (filter) installed at drinking water faucet
 - Only treats water intended for drinking or other consumption
 - Local and rural approach



- Treatment unit installed at building entry
 - Treats all potable water in household use
 - Local approach





Single Private Well-head System

- Treatment unit installed at well structure
 - Treats all water from the local private well
 - Local and rural approach

Clustered Private Well-head System

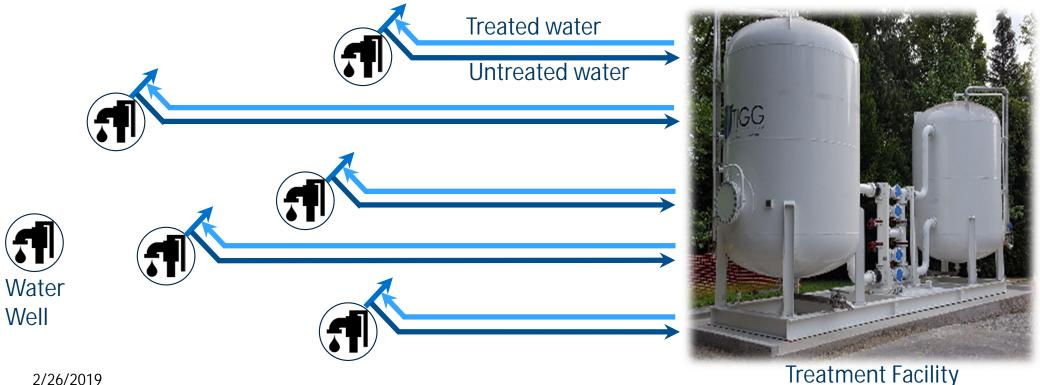
- Treatment unit for multiple local wells or users
 - Treats all potable water for multi-households





Shared Groundwater Treatment (local cooperative or entity)

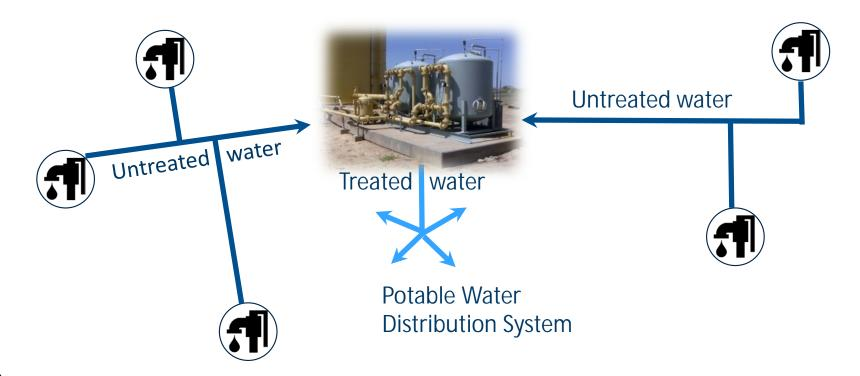
Local cluster treatment facility for private wells



Treatment Facility

Centralized Groundwater Treatment (municipal)

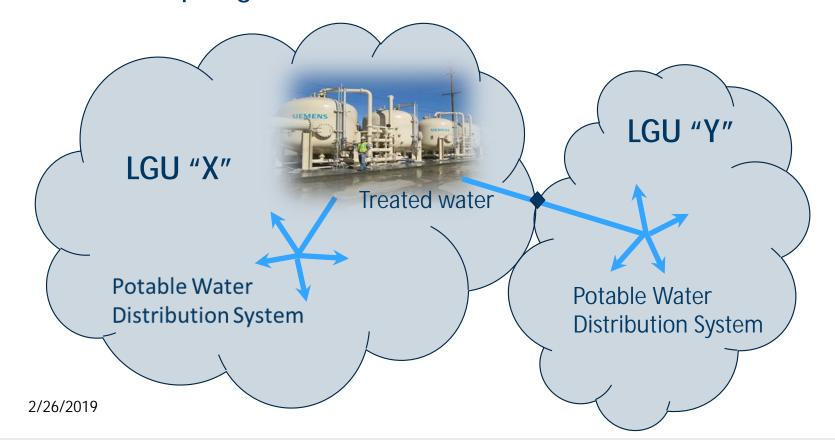
Local cluster treatment facility for public wells



2/26/2019

Regional Groundwater Treatment

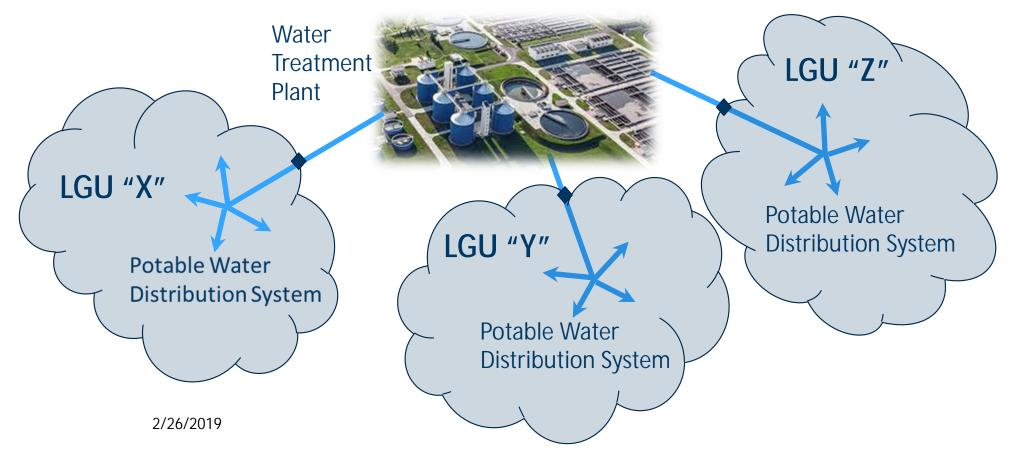
Centralized municipal groundwater treatment



Regional Surface Water Supply

Centralized surface water treatment and distribution (new or existing WTP)

10



q Combined Approach

- Some LGU's may have communities within its service area
 - Rural, semi-rural, suburban, urban, etc.
- A combination of approaches for different parts of its service area may be appropriate, for example:
 - Point of entry/use for existing private well users
 - Cluster groundwater treatment for isolated developments
 - Regional water supply for existing urban areas

Thank you!

Brian McBride, PE

Director, Water Design Center

Wood Environment & Infrastructure Solutions, Inc.

Brian.mcbride@woodplc.com

602-690-9328

